Digital Circuits ECS 371

Dr. Prapun Suksompong

Lecture 7

ECS371.PRAPUN.COM

Office Hours: BKD 3601-7 Monday 9:00-10:30, 1:30-3:30 Tuesday 10:30-11:30

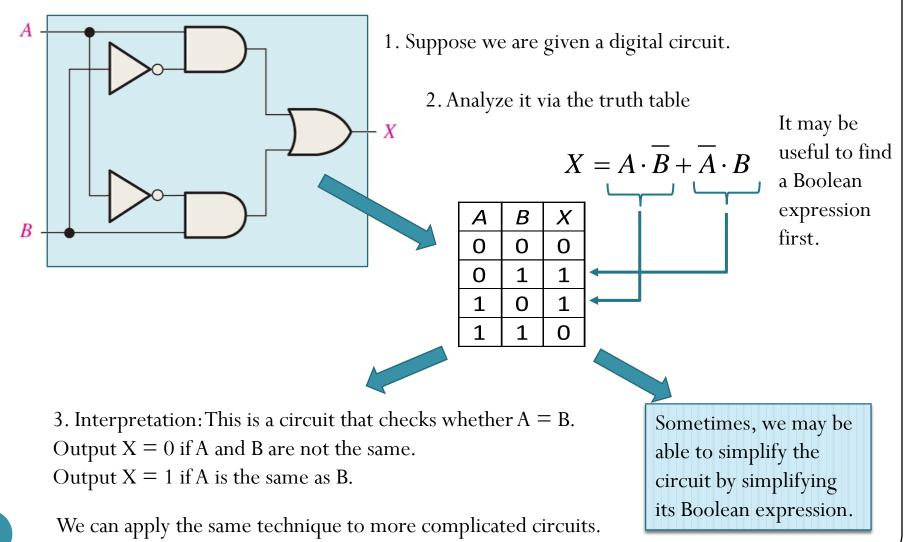
Announcement

- HW2 posted on the course web site
 - Chapter 4: 6(b,c,d,e), 13, 15, 20, 22
 - Write down all the steps that you have done to obtain your answers.
 - Due date: July 2, 2009 (Thursday)
 - Please submit your HW to the instructor 3 minutes BEFORE your class starts.
 - Late submission will NOT be accepted.
 - Earlier submission is possible. There are two HW boxes in the EC department (6th floor) for ECS 371. (One for CS. Another one for IT.)

Our Goals

- Ultimate goals:
 - 1. Analyze digital circuits.
 - 2. Design digital circuits to do something useful.
- 1. Analyze digital circuit:
 - Given a digital circuit, find out what it does.
 - One way to achieve this goal is to look at the truth table.

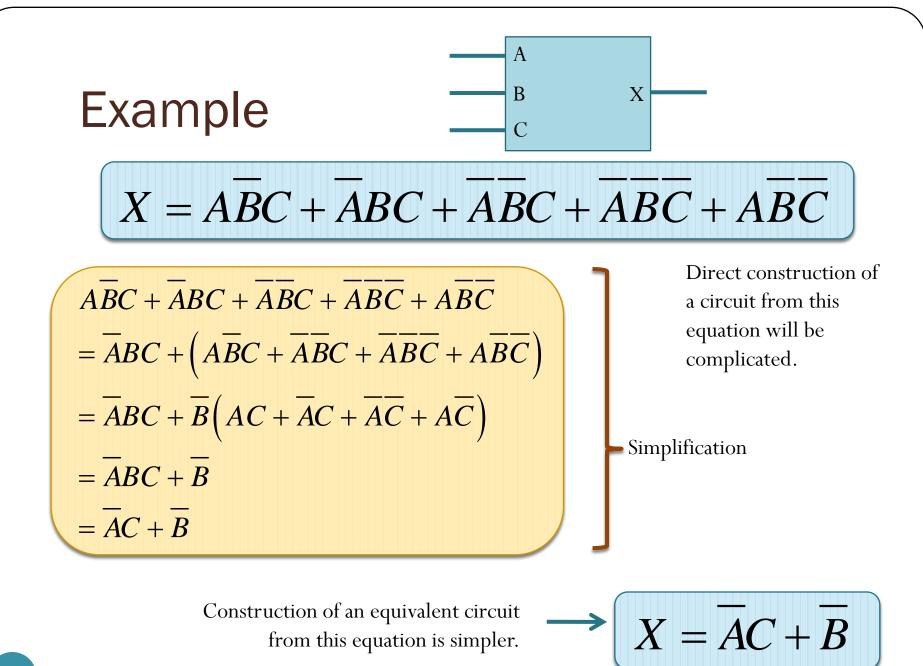
Example: Analyzing Logic Circuit



Our Goals

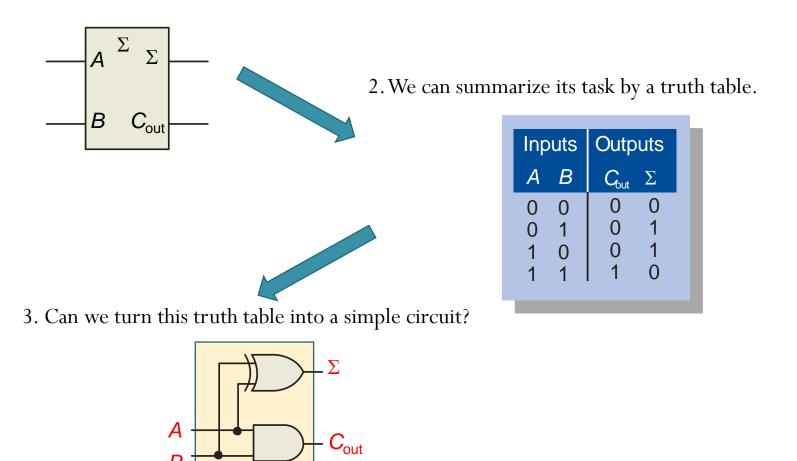
- Ultimate goals:
 - 1. Analyze digital circuits.
 - 2. Design digital circuits to do something useful.
- 1. Analyze digital circuit:
- 2. Design digital circuits:
 - Given a task, build a SIMPLE digital circuit that perform the specified task.
 - A recipe:
 - Directly construct a Boolean expression corresponding to the task or start with a truth table and then turn it into a Boolean expression.

 - Construct a circuit from the simplified expression.



Example: Designing Logic Circuit

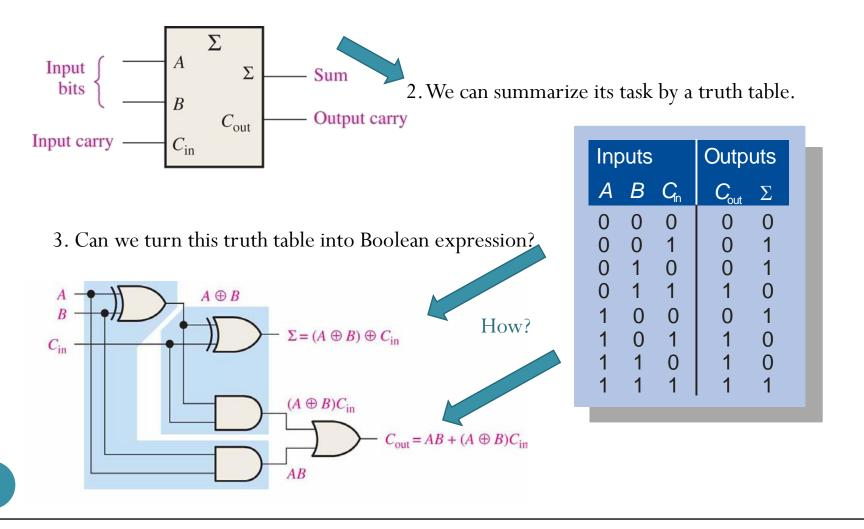
1. Suppose we want to build a circuit that perform a one-bit addition



В

Example: Designing Logic Circuit (2)

1. Suppose we want to build a circuit that perform a one-bit addition with input carry



Truth Table Boolean Expression

- How can we turn a truth table into Boolean Expression?
- Let's first study the relationship between truth table and Boolean expression.
- There are some forms of Boolean expressions that are easily converted into their corresponding truth tables.
 - Sum-of-products form
 - Product-of-sums form

Product Term

A single literal or a product of two or more literals.

Example: $A \cdot \overline{B} \cdot C$ $A \cdot C$ A $\overline{A} \cdot \overline{B} \cdot C \cdot D$ $\overline{A} \cdot \overline{B} \cdot \overline{C}$

Caution:

 $\overline{A \cdot B \cdot C}$ is not a product term.

Q: When does $A \cdot B \cdot C = 1$? A: IFF (A, B, C) = (1, 0, 1)

So, it is very easy to construct a truth table for

Sum Term

A single literal or a sum of two or more literals.

Example: $A + \overline{B} + C$ A + CA $A + \overline{B} + C + D$ $\overline{A} + \overline{B} + \overline{C}$

Caution:

 $\overline{A+B+C}$ is not a sum term.

Q: When does $A + \overline{B} + C = 1$? It might be easier to ask: Q: When does $A + \overline{B} + C = 0$? A: IFF (A, B, C) = (0, 1, 0)Q: When does $A + \overline{B} + C = 1$? A: IFF $(A, B, C) \neq (0, 1, 0)$

It is easy to construct a truth table for $X = A + \overline{B} + C$

Α	В	С	X	
0	0	0	1	
0	0	1	1	
0	1	0	0	
0	1	1	1	
1	0	0	1	
1	0	1	1	
1	1	0	1	
1	1	1	1	

Sum-of-Product (SOP) Form

A product term or a sum of product terms

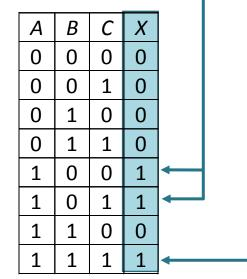
Example: $A\overline{B} + ABC$

AB+C

ABC + CDE

Example: Develop a truth table for $X = A\overline{B} + ABC$

Observe that when a product term does not contain all variables, it corresponds to multiple 1s in the output column of the truth table. This is because the missing variable does not affect the product term and hence can be 0 or 1.



Observe that when a product term contains all the variables, it corresponds to a unique 1 in the output column of the truth table.

Standard SOP (Canonical Sum)

Each product term contains all variables.

Example:

product

term

Nonstandard (AB)+ ABC is not a standard SOP expression.

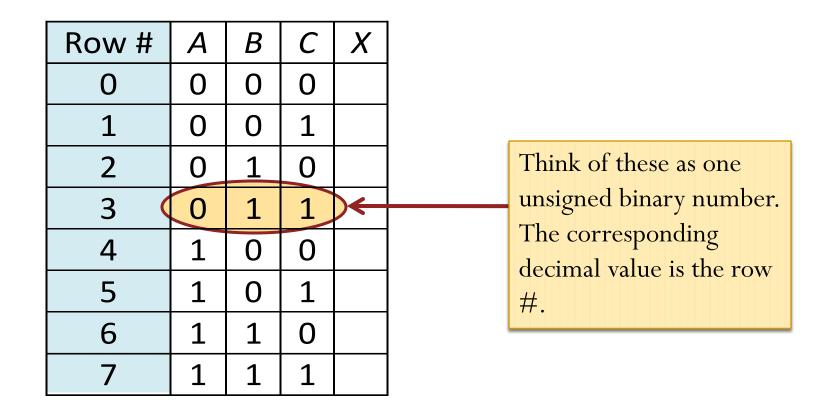
ABC + ABC + ABC is a standard SOP expression.

Minterm: A product term in a standard SOP expression. Example: ABC + ABC + ABC contains 3 minterms

- A minterm is equal to 1 for only one combination of variable values.
- A minterm corresponds to a unique 1 in the output column of the truth table.
- A minterm corresponds to a unique row of the truth table.
 - A canonical sum is a sum of minterms.

Observe these!

Row Number of the Truth Table

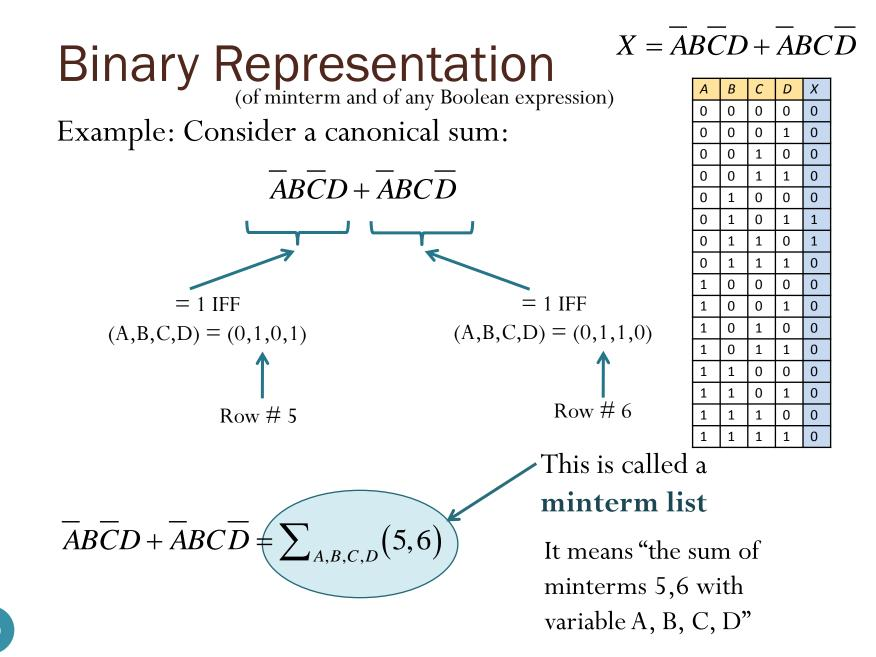


Minterm/Row Number & Truth Table

Row #	A	В	С	Minterm
0	0	0	0	$\overline{A} \cdot \overline{B} \cdot \overline{C}$
1	0	0	1	$\overline{A} \cdot \overline{B} \cdot C$
2	0	1	0	$\overline{A} \cdot B \cdot \overline{C}$
3	0	1	1	$\overline{A} \cdot B \cdot C$
4	1	0	0	$A \cdot \overline{B} \cdot \overline{C}$
5	1	0	1	$A \cdot \overline{B} \cdot C$
6	1	1	0	$A \cdot B \cdot \overline{C}$
7	1	1	1	$A \cdot B \cdot C$

Summary: Each row of the truth table corresponds to
1. A combination of input (A,B,C).
2. A row #.

3. A minterm.



Canonical Sum and Minterm List

• Example: Convert $A\overline{B}C + \overline{A} \cdot \overline{B}$ into canonical sum.

Hint:
$$X = X \cdot 1 = X \cdot \left(Y + \overline{Y}\right)$$

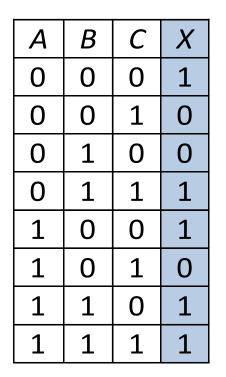
= $X \cdot Y + X \cdot \overline{Y}$

• Example: Convert $ABC + A \cdot B$ into a minterm list.

• Any logic function/expression can be expressed as a canonical sum (which is equivalent to a minterm list).

(A Revisit!) Truth Table Boolean Expression

Add all the minterms corresponding to a 1 in the truth table.



$$X = \overline{A} \cdot \overline{B} \cdot \overline{C} + \overline{A} \cdot B \cdot C + A \cdot \overline{B} \cdot \overline{C} + A \cdot B \cdot \overline{C} + A \cdot B \cdot \overline{C}$$

Alternatively, we may write

$$X = \sum_{A,B,C} (0,3,4,6,7)$$